



OKLAHOMA HORSE RACING COMMISSION
AUDIT REPORT OF GAMING OPERATIONS
WILL ROGERS DOWNS AND
REMINGTON PARK

Contract Audit

April 2019

Cindy Byrd, CPA
State Auditor & Inspector

OKLAHOMA HORSE RACING COMMISSION AUDIT REPORT OF GAMING OPERATIONS WILL ROGERS DOWNS AND REMINGTON PARK APRIL 2019



Cindy Byrd, CPA | State Auditor & Inspector

2300 N. Lincoln Blvd., Room 123, Oklahoma City, OK 73105 | 405.521.3495 | www.sai.ok.gov

May 14, 2019

TO THE MEMBERS OF THE OKLAHOMA HORSE RACING COMMISSION

Transmitted herewith is the Audit Report of Gaming Operations for Will Rogers Downs and Remington Park for the month of April 2019. The report is the result of our monitoring and data accumulation in accordance with the State Auditor and Inspector's contract with the Oklahoma Horse Racing Commission (OHRC) and Title 3A of the Oklahoma Statutes for Gaming.

The goal of the State Auditor and Inspector is to promote accountability and fiscal integrity in state and local government. Maintaining our independence as we provide this service to the taxpayers of Oklahoma is of utmost importance.

We wish to take this opportunity to express our appreciation for the assistance and cooperation extended to our Office during our engagement.

Sincerely,

CINDY BYRD, CPA

OKLAHOMA STATE AUDITOR & INSPECTOR



TABLE OF CONTENTS

	PAGE
STATE AUDITOR AND INSPECTOR LETTER	4
TOTAL GAMING REVENUE	5
COMPARISON OF PRIOR MONTH AND PRIOR YEAR	6
YEAR TO DATE GAMING TOTALS	7
WILL ROGERS DOWNS REVENUE	8
REMINGTON PARK REVENUE	9
PRIOR TWEI VE MONTH GRAPH	10



Cindy Byrd, CPA | State Auditor & Inspector

2300 N. Lincoln Blvd., Room 123, Oklahoma City, OK 73105 | 405.521.3495 | www.sai.ok.gov

TO THE MEMBERS OF THE OKLAHOMA HORSE RACING COMMISSION

We performed an audit in accordance with the OHRC Gaming Contract and Title 3A of the Oklahoma Statutes for Gaming. The information presented in this report is derived from gaming data obtained from the gaming vendors and licensees located at Will Rogers Downs and Remington Park for the month of April 2019.

Because our procedures do not constitute an audit conducted in accordance with generally accepted auditing standards, we do not express such an opinion on the information. This report relates only to this information and does not extend to any financial statements of the racetracks or racinos.

In planning and performing these procedures, we considered the internal control structure of the gaming departments; however, our procedures were substantially less in scope than the procedures we would have applied if we had been engaged to express an opinion on the internal controls. Accordingly, we do not express an opinion on their internal control structure.

Sincerely,

CINDY BYRD, CPA

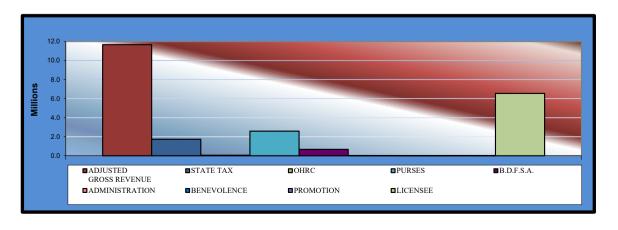
OKLAHOMA STATE AUDITOR & INSPECTOR

May 14, 2019



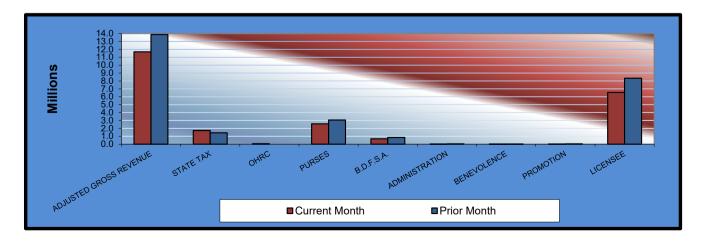
Gaming at Oklahoma Horse Racing Tracks Will Rogers Downs and Remington Park Total Gaming Revenue April 2019

	<u>TOTAL</u>	WILL ROGERS <u>DOWNS</u>	REMINGTON PARK
Gaming Days This Month	60	30	30
Adjusted Gross Revenue	<u>\$11,679,946.19</u>	\$1,545,133.90	\$10,134,812.29
State Tax			
General Revenue Fund	208,058.01	18,541.61	189,516.40
Education Reform	1,525,758.69	135,971.78	1,389,786.91
Oklahoma Horse Racing Commission	58,399.73	7,725.67	50,674.06
Purse Fund			
<u>Purses</u>			
Thoroughbred	1,356,153.12	166,352.98	1,189,800.14
Quarterhorse	1,090,098.12	152,299.13	937,798.99
Paint & Appaloosa	131,468.09	16,922.11	114,545.98
Breeding Development Fund			
Special Account			
Thoroughbred	271,339.22	20,077.08	251,262.14
Quarterhorse	374,645.07	15,488.01	359,157.06
Paint & Appaloosa	31,281.10	1,720.85	29,560.25
<u>Administration</u>			
Thoroughbred	16,692.23	1,912.10	14,780.13
Quarterhorse	15,023.00	1,720.89	13,302.11
Paint & Appaloosa	1,669.22	191.21	1,478.01
<u>Benevolence</u>	0.040.40	050.04	7,000,00
Thoroughbred	8,346.10	956.04	7,390.06
Quarterhorse	7,511.50	860.44	6,651.06
Paint & Appaloosa	834.61	95.60	739.01
<u>Promotions</u>	40,000,00	4 040 40	44.700.40
Thoroughbred	16,692.23	1,912.10	14,780.13
Quarterhorse	15,023.00	1,720.89	13,302.11
Paint & Appaloosa	1,669.22	191.21	1,478.01
Licensee	\$6,549,283.93	\$1,000,474.20	\$5,548,809.73



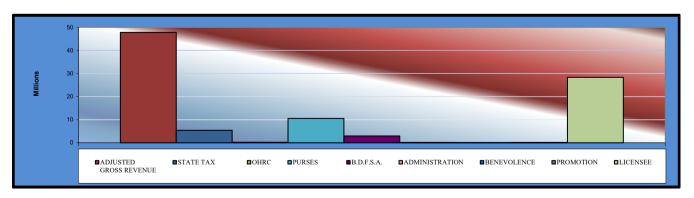
Gaming at Oklahoma Horse Racing Tracks Will Rogers Downs and Remington Park Comparison of Prior Month and Prior Year April 2019

	<u>TOTAL</u>	PRIOR MONTH	% <u>CHANGE</u>	April 2018	% CHANGE
Gaming Days	60	62	-3.23%	62	-3.23%
Adjusted Gross Revenue	\$11,679,946.19	\$13,865,417.37	-15.76%	\$12,281,060.26	-4.89%
State Tax					
General Revenue Fund	208,058.01	172,665.91	20.50%	212,817.85	-2.24%
Education Reform	1,525,758.69	1,266,216.68	20.50%	1,560,664.20	-2.24%
	.,020,: 00:00	.,,	20.0070	.,000,0020	
Oklahoma Horse Racing					
Commission	58,399.73	69,327.09	-15.76%	61,405.33	-4.89%
Purse Fund					
Purses					
Thoroughbred	1,356,153.12	1,582,361.09	-14.30%	1,392,116.79	-2.58%
Quarterhorse	1,090,098.12	1,317,466.78	-17.26%	1,159,149.85	-5.96%
Paint & Appaloosa	131,468.09	158,627.46	-17.12%	147,245.25	-10.71%
Breeding Development Fund					
Special Account					
Thoroughbred	271,339.22	377,171.30	-28.06%	331,711.77	-18.20%
Quarterhorse	374,645.07	446,112.45	-16.02%	392,295.97	-4.50%
Paint & Appaloosa	31,281.10	37,325.78	-16.19%	25,137.65	24.44%
<u>Administration</u>					
Thoroughbred	16,692.23	20,097.77	-16.94%	17,680.30	-5.59%
Quarterhorse	15,023.00	18,088.00	-16.94%	15,912.26	-5.59%
Paint & Appaloosa	1,669.22	2,009.77	-16.94%	1,768.04	-5.59%
<u>Benevolence</u>					
Thoroughbred	8,346.10	10,048.88	-16.94%	8,840.16	-5.59%
Quarterhorse	7,511.50	9,043.99	-16.94%	7,956.12	-5.59%
Paint & Appaloosa	834.61	1,004.89	-16.95%	884.01	-5.59%
<u>Promotions</u>					
Thoroughbred	16,692.23	20,097.77	-16.94%	17,680.30	-5.59%
Quarterhorse	15,023.00	18,088.00	-16.94%	15,912.26	-5.59%
Paint & Appaloosa	1,669.22	2,009.77	-16.94%	1,768.04	-5.59%
Licensee	\$6,549,283.93	\$8,337,653.99	-21.45%	\$6,910,114.11	-5.22%



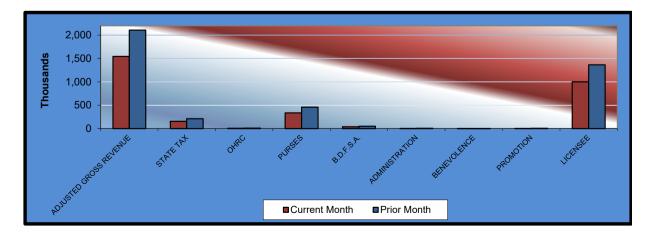
Gaming at Oklahoma Horse Racing Tracks Will Rogers Downs and Remington Park Year to Date Gaming Totals Comparison April 2019

	WILL ROGERS	REMINGTON	2019	2018	%
	DOWNS	PARK	TOTAL	TOTAL	CHANGE
Gaming Days This Year	120	120	240	240	0.00%
Adjusted Gross Revenue	<u>\$6,606,640.89</u>	<u>\$41,181,629.39</u>	<u>\$47,788,270.28</u>	<u>\$47,605,392.93</u>	0.38%
State Tax					
General Revenue Fund	79,279.71	568,359.11	647,638.82	637,130.29	1.65%
Education Reform	581,384.41	4,167,966.77	4,749,351.18	4,672,288.66	1.65%
Oklahoma Horse Racing Commission	33,033.21	205,908.16	238,941.37	238,026.98	0.38%
Purse Fund					
<u>Purses</u>					
Thoroughbred	711,287.46	4,768,916.02	5,480,203.48	5,424,319.12	1.03%
Quarterhorse	651,196.10	3,868,055.81	4,519,251.91	4,515,115.69	0.09%
Paint & Appaloosa	72,355.12	472,457.57	544,812.69	573,805.42	-5.05%
Breeding Development Fund					
Special Account					
Thoroughbred	85,845.00	1,174,904.95	1,260,749.95	1,294,568.97	-2.61%
Quarterhorse	66,223.28	1,481,383.07	1,547,606.35	1,531,883.72	1.03%
Paint & Appaloosa	7,358.06	121,924.53	129,282.59	98,083.42	31.81%
<u>Administration</u>					
Thoroughbred	8,175.72	60,962.27	69,137.99	68,911.68	0.33%
Quarterhorse	7,358.15	54,866.04	62,224.19	62,020.49	0.33%
Paint & Appaloosa	817.57	6,096.22	6,913.79	6,891.17	0.33%
<u>Benevolence</u>					
Thoroughbred	4,087.85	30,481.13	34,568.98	34,455.85	0.33%
Quarterhorse	3,679.06	27,433.02	31,112.08	31,010.29	0.33%
Paint & Appaloosa	408.78	3,048.12	3,456.90	3,445.59	0.33%
<u>Promotions</u>					
Thoroughbred	8,175.72	60,962.27	69,137.99	68,911.67	0.33%
Quarterhorse	7,358.15	54,866.04	62,224.19	62,020.49	0.33%
Paint & Appaloosa	817.57	6,096.22	6,913.79	6,891.17	0.33%
Licensee	\$4,277,799.97	\$24,046,942.09	\$28,324,742.06	\$28,275,612.26	0.17%



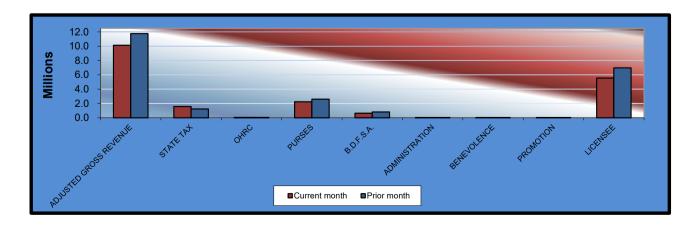
Gaming at Oklahoma Horse Racing Tracks Will Rogers Downs and Remington Park Will Rogers Downs Revenue April 2019

Will Rogers Downs	CURRENT MONTH	PRIOR MONTH	% <u>CHANGE</u>	April 2018	% CHANGE
Gaming Days	30	31	-3.23%	30	0.00%
Adjusted Gross Revenue	\$1,545,133.90	\$2,108,159.25	-26.71%	\$1,862,336.34	-17.03%
,	+ 1,0 10,100100			+ 1, - 2 = , - 2 = 1	
State Tax					
General Revenue Fund	18,541.61	25,297.91	-26.71%	22,348.04	-17.03%
Education Reform	135,971.78	185,518.01	-26.71%	163,885.60	-17.03%
Oklahoma Horco Pacing					
Oklahoma Horse Racing Commission	7,725.67	10,540.80	-26.71%	9,311.68	-17.03%
	,	.,.		7,-	
Purse Fund					
<u>Purses</u>					
Thoroughbred	166,352.98	226,969.68	-26.71%	200,503.71	-17.03%
Quarterhorse	152,299.13	207,794.71	-26.71%	183,564.69	-17.03%
Paint & Appaloosa	16,922.11	23,088.32	-26.71%	20,396.12	-17.03%
Breeding Development Fund					
Special Account					
Thoroughbred	20,077.08	27,392.87	-26.71%	24,198.72	-17.03%
Quarterhorse	15,488.01	21,131.66	-26.71%	18,667.61	-17.03%
Paint & Appaloosa	1,720.85	2,347.94	-26.71%	2,074.17	-17.03%
<u>Administration</u>					
Thoroughbred	1,912.10	2,608.85	-26.71%	2,304.65	-17.03%
Quarterhorse	1,720.89	2,347.97	-26.71%	2,074.17	-17.03%
Paint & Appaloosa	191.21	260.88	-26.71%	230.47	-17.03%
Benevolence					
Thoroughbred	956.04	1,304.42	-26.71%	1,152.33	-17.03%
Quarterhorse	860.44	1,173.98	-26.71%	1,037.08	-17.03%
Paint & Appaloosa	95.60	130.44	-26.71%	115.23	-17.04%
<u>Promotions</u>					
Thoroughbred	1,912.10	2,608.85	-26.71%	2,304.65	-17.03%
Quarterhorse	1,720.89	2,347.97	-26.71%	2,074.17	-17.03%
Paint & Appaloosa	191.21	260.88	-26.71%	230.47	-17.03%
Licensee	\$1,000,474.20	\$1,365,033.11	-26.71%	\$1,205,862.78	-17.03%



Gaming at Oklahoma Horse Racing Tracks Will Rogers Downs and Remington Park Remington Park Revenue April 2019

Remington Park	CURRENT MONTH	PRIOR MONTH	% <u>CHANGE</u>	April 2018	% CHANGE
Gaming Days	30	31	-3.23%	31	-3.23%
Adjusted Gross Revenue	\$10,134,812.29	\$11,757,258.12	-13.80%	\$10,418,723.92	-2.73%
State Tax	400 540 40	4.47.000.00	00.000/	400,400,04	0.500/
General Revenue Fund Education Reform	189,516.40 1,389,786.91	147,368.00 1,080,698.67	28.60% 28.60%	190,469.81 1,396,778.60	-0.50% -0.50%
Oklahoma Horse Racing					
Commission	50,674.06	58,786.29	-13.80%	52,093.65	-2.73%
Purse Fund					
<u>Purses</u>					
Thoroughbred	1,189,800.14	1,355,391.41	-12.22%	1,191,613.08	-0.15%
Quarterhorse	937,798.99	1,109,672.07	-15.49%	975,585.16	-3.87%
Paint & Appaloosa	114,545.98	135,539.14	-15.49%	126,849.13	-9.70%
Breeding Development Fund					
Special Account					
Thoroughbred	251,262.14	349,778.43	-28.17%	307,513.05	-18.29%
Quarterhorse	359,157.06	424,980.79	-15.49%	373,628.36	-3.87%
Paint & Appaloosa	29,560.25	34,977.84	-15.49%	23,063.48	28.17%
<u>Administration</u>					
Thoroughbred	14,780.13	17,488.92	-15.49%	15,375.65	-3.87%
Quarterhorse	13,302.11	15,740.03	-15.49%	13,838.09	-3.87%
Paint & Appaloosa	1,478.01	1,748.89	-15.49%	1,537.57	-3.87%
Benevolence					
Thoroughbred	7,390.06	8,744.46	-15.49%	7,687.83	-3.87%
Quarterhorse	6,651.06	7,870.01	-15.49%	6,919.04	-3.87%
Paint & Appaloosa	739.01	874.45	-15.49%	768.78	-3.87%
<u>Promotions</u>					
Thoroughbred	14,780.13	17,488.92	-15.49%	15,375.65	-3.87%
Quarterhorse	13,302.11	15,740.03	-15.49%	13,838.09	-3.87%
Paint & Appaloosa	1,478.01	1,748.89	-15.49%	1,537.57	-3.87%
Licensee	\$5,548,809.73	\$6,972,620.88	-20.42%	\$5,704,251.33	-2.73%



Gaming at Oklahoma Horse Racing Tracks Will Rogers Downs and Remington Park Prior Twelve Month Graph April 2019

